

NAIS Parent Workshop:

Mandarin – How do we teach your child (Year 1 and 2 only) 12th March 2015



中文 Mandarin

Mr Alex Lopes - Head of MFL / Mandarin

Mrs Cheryl Hung- Mandarin Teacher

Ms Jasmine Ji - Mandarin Teacher

Ms Jessica Bu - Mandarin Teacher

Ms Jing Meng - Mandarin Teacher

Miss Shirley Li - Teaching Assistant

Ms Kim Lau is joining our department in April 2015


Grouping


| Beginner | Intermediate | | Advanced |
|----------|--------------|---|----------|
| | 1 | 2 | |


Levels and Language Focus – Year 1 / 2

| Languages Focuses | Beginner | Intermediate 1 | Intermediate 2 | Advanced |
|-------------------------------|----------|----------------|----------------|----------|
| Listening | ✓ | √ | ✓ | √ |
| Speaking | ✓ | \checkmark | ✓ | |
| Character memorizing | ✓ | ✓ | ✓ | √ |
| Sentence reading | ✓ | ✓ | ✓ | √ |
| Easy Reading | ✓ | ✓ | ✓ | ✓ |
| Basic Character Writing | | √ | √ | √ |
| Sentence Writing | | | ✓ | √ |
| Essay writing | | | | |

Books for Beginner and Intermediate 1 class













Books for Intermediate 2 and Advanced class





Curriculum Map

To develop the four skills of language - Listening / Speaking / Reading / Writing

- Topics (3-4 per term)
- Vocabulary
- Sentence patterns
- Characters structure
- Pinyin

| # | | | | | | | |
|---|---------|-------------------------------------|----------------|----------------|----------|--|--|
| | The amo | The amount of character recognition | | | | | |
| | Years | Beginner | Intermediate 1 | Intermediate 2 | Advanced | | |
| | 1 | 40 | 60 | 200 | 250 | | |
| | 2 | 80 | 110 | 350 | 450 | | |
| | 3 | 140 | 160 | 550 | 750 | | |
| | 4 | 200 | 220 | 800 | 1000 | | |
| | 5 | 260 | 290 | 1050 | 1300 | | |
| | 6 | 320 | 370 | 1500 | 1750 | | |
| | 7 | 380 | 470 | 1750 | 2150 | | |

Y1/Y2 Beginner & Intermediate

| | Term 1 | Term 2 | Term 3 |
|-----------|------------------------------------------------------------------------------------------------------|------------------------------------------------------------------------|------------------------------------------------------------------------------------------------|
| Y1 | Strokes Greeting Numbers | Self-Introduction My Body My Family Chinese New Year Animals Colours | School Life Seasons & Weather Clothing Revision Sickness |
| Y2 | Pinyin and strokes (Revision) Numbers Greeting Weekdays Age (Telephone numbers) | Family members Self- introduction Animals My Body Chinese New Year | Daily routine Means of transport Colours Clothing Food & Drinks Sickness General Revision |



Advanced: Based on the topics covered in the textbook

How do we teach Mandarin?

- Pinyin
- Singing
- Chinese Characters Writing
- Card Games
- ICT
- Mandarin Matrix









Pinyin







Chinese Characters Writing

 Use images and radicles to help children understand and remember

To gain knowledge about the stroke concept













Singing

Singing and dancing with Chinese songs







Singing Video:

Y2 Beginner Y2 Intermediate



Card Games

To recap the vocabularies they have learnt








Card Game

Recognise the words

1. 2.







Sentence input

- 1. 我要吃蛋糕。
- 2. 你要吃什么?

3. 我要吃蛋糕。

Card Game



Hands-on Activities

Inspire the kids with the work they like to do.



 Use as an extra-reading curriculum to improve Mandarin proficiency, especially their listening and reading skills

- Website: <u>www.mandarinmatrix.com</u>

Login page



Student page







- Listen to the story and read with it
- Do the exercise and test to check their understanding
- Deepen their understanding about Chinese culture









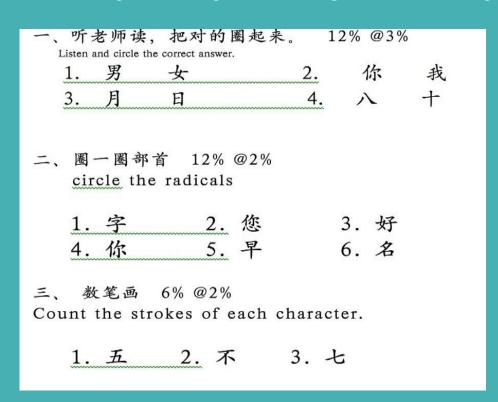
How can parents help their children at home...

- Monitor your children's reading progress
- Read with your children every week if possible
- Discuss with your children about the story
- Practise the words in the story at home



Assessment

- Every Term
- Reading / Writing / Listening and Speaking



| 四、写出对应的意 Write the correct meaning | | @4%) | | |
|-------------------------------------------------|----------|----------------|---|--|
| <u>lăo shī</u> | zài jiàn | nľ <u>h</u> ao | | |
| 1. 老师 () 2 | 2. 再见 (|) 3. 你好(|) | |
| 五、回答问题 (4 Answer the questions. 1.你叫什么名字? | 4% @2%) | | | |
| 我叫。 | | | | |
| 2. 你几岁了? | | | | |
| 我岁了。(六\七\八) | | | | |

Homework

- Y1 No homework
- Y2 Y7 30 mins per week
 - Worksheets
 - Chinese Character Writing
 - Questionnaire or Survey
 - Mandarin Matrix
 - Singing
 - Reading



Culture Study

- Festivals in China
- Chinese history stories and people
 - Assemblies
 - In lessons

Communication with Parents

- School Blog at least once a week for every year level
- Curriculum Newsletter shared with parents every half-term

Curriculum Newsletter Y2 Mandarin Intermediate

Intermediate pupils will be about to talk more topics in Mandarin, like animals, weather, food and drinks. They will learn how to read and write more Chinese characters to describe the topics above. They will also be encouraged to participate into different Mandarin learning games and feel more confident to present based on a topic in front of the whole class.

Tips for supporting your child

- Check your child's Chinese Bag: Weekly Homework
- Read Chinese books with your child (Mandarin Matrix)
- Chinese Resources: books, apps, songs, YouTube, friends etc.
- Expose your child to Chinese environment
- Email and appointments are always welcome





Communication with Teacher

By Email:

- <u>alexandre.lopes@nais.hk</u>
- <u>cheryl.hung@nais.hk</u>
- jessica.bu@nais.hk
- jasmine.ji@nais.hk
- jing.meng@nais.hk

Or via the Student Planner.

Parents' Evening on 18 / 19 March:

Parents can make appointments to see us on Parents' Evening (The link to book online will be sent out on Monday and it will be first come first served.)