

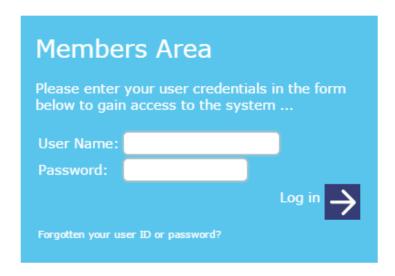
# CCA USER GUIDE FOR PARENTS



#### 1. Parent Login to CCA Portal

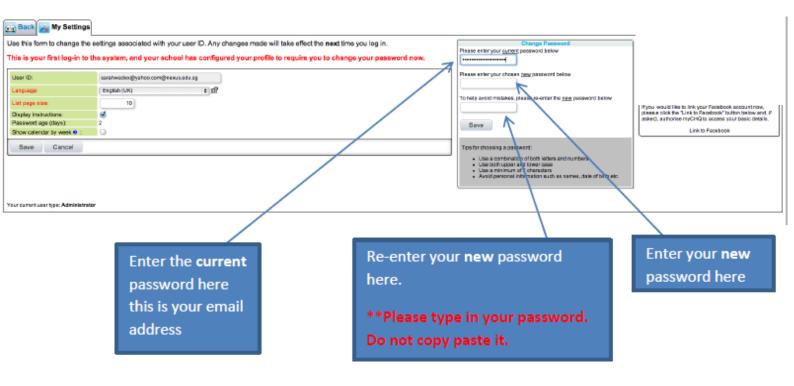
Open a web browser on any device and navigate to https://chq.bisad.ae as below:





On your first login, you will be prompted to change your password to protect the security of your area.

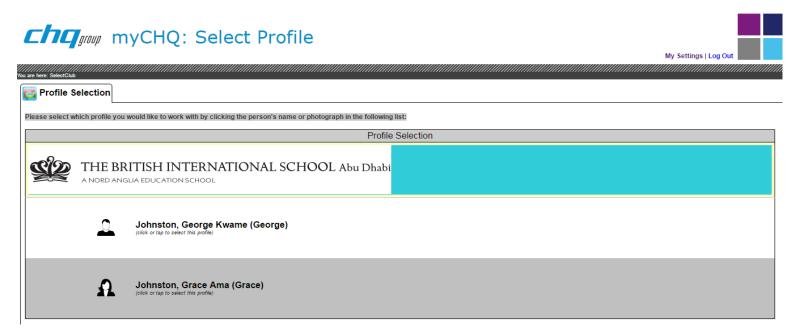
Enter your current password (this will be sent via email) and then enter the new password shown in the screenshot below.



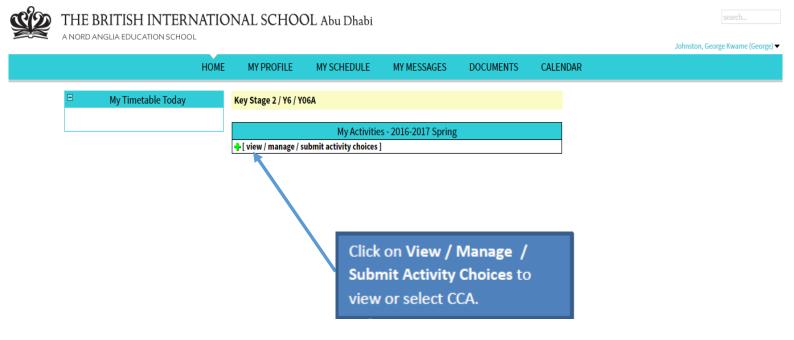
#### 2. Accessing Your Child's Profile

When you login into the portal, you will see the **profile selection** page with the name(s) of your child(ren). You will then need to click on your child's name in order to view his/her profile and also to start selecting CCA for your child.

If you are not able to see all your children (if you have more than one child studying in BISAD), please inform CCA Coordinator immediately.



Once selected, click on **View / Manage / Submit Activity Choices** to view the CCAs available for that season. Please note that selection can only be done when the CCA signup is officially opened to parents. As parents, you can still view the CCA list that is available in that season.



#### 3. Activity Choices

The table below shows the activities that are open to you in the selected block. Please make your selections by entering a preference number against each activity you would like to do (1 is your first choice, 2 is your second choice, and 3 is your third choice). To delete a choice, simply enter a preference number of zero.

Monday						
	Requested	Submitted	Approved	Declined		
Arabian Swim Academy / paid activities [15:00-16:00] Small Pool						
Art craft / Arts and Craft [15:00-16:00] Class <del>0</del> Miss Ahmed Badr						
Chess Club / hobbies and pastimes [15:00-16:00] 304, 306 🏵 Mr Brinkworth						
Creative Design / Arts and Craft [15:00-16:00] 225 \\ Miss Doran , Miss Tickley						
Speaking Arabic / Language [15:00-16:00] 239 🐧						
Sports4Life Artistic Gymnastics / paid activities [15:00-16:00] Shed 🐧						
Sports4Life Artistic Gymnastics / paid activities [15:00-16:00] Shed <b>0</b>						
Thinking Games / Language [15:00-16:00] 203 🖰 Mrs Hamdan						
Using mathematics to create an innovative game / Academics [15:00-16:00] 303	$\bigcirc$					
yoga / hobbies and pastimes [15:00-16:00] 335 ᠪ Miss Younis						

### 4. CCA Sign up Process

Once the CCA is open for selection, you will then be able to make the selections under the same Activity Choices screen. The desired textboxes will be enabled for you to enter the number choices.

Please note that you can only make up to 3 CCA selections. An example on how

Tuesday					
Requested	Submitted	Approved	Declined		
1					
2					
3					
	Requested 1	Requested Submitted  1 2	Requested Submitted Approved  1		

Save

Once you have entered and saved your choices, you will be prompted to submit them - this validates your requests and makes them visible to your school activities administrators.

## **Activity Choices Submitted**



If you need to **select another child**, click on the **Select Profile** shown above and you will be directed to the previous screen that list the names of your children.