in S students admitted to the world's top **100 universities**

University Destinations - Top 100

Ranking (QS World)

United Kingdom 3 University of Cambridge

- 7 University College Londo

Canada

- 24 McGill University34 University of Toronto
- **50** University of British Columbia

United States

- 10 University of Chicago
- 22 Columbia University
- 26 University of California, Berkeley27 University of California, Los Angeles
- 29 Duke University
- 32 Northwestern University
- 44 University of California, San Diego
- 53 New York University
- 59 University of Illinois, Urbana-Champaign
- 63 Carnegie Mellon University
- **77** University of Austin, Texas
- 85 University of California, Davis
- 89 Purdue University





Asía

- 28 Hong Kong University
- 30 University of Hong Kong36 Seoul National University
- 43 KAIST
- 70 Shanghai Jiao tong University

Europe

- 14 École Polytechnic
- Fédérale de Lausanne
- 82 Katholieke Universiteit Leuven
- 89 University of Geneva
- 94 Utrecht University
- 95 Leiden University

Australia

- 42 University of Melbourne
- **45** University of Sydney
- 67 Monash University
- 82 University of Auckland



2014/15 Academic Results

Be Ambitions

We believe that there is no limit to what our students can achieve. Nord Anglia schools offer a personalised approach to learning enhanced with unique global opportunities to fuel your child's ambition and support outstanding achievement right across the curriculum. Our approach nurtures key skills alongside academic achievement to enable your child to achieve more with us than they would at any other school.

Our academic results are testament to this approach, with one in three students going onto the world's top 100 universities. Year on year, our students' exam results significantly exceed global and UK averages, at every stage of their school career.

We monitor, analyse and report on our students' academic achievements through our Schools' Academic Performance Board. This, together with our comprehensive continuous improvement framework, ensure that our schools are constantly enhancing teaching and learning to ensure that your child receives the best possible education, every day.

3-14 years old

Our younger students continue to meet and outperform expectations for their age groups across English, Maths and Science

% of students aged 11 - 14

– achieving Level 7+, across English, Maths and Science



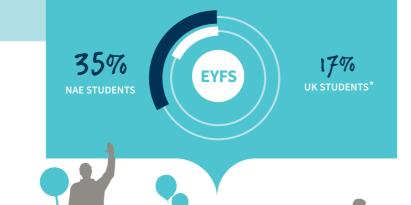
% of students aged 7 - 11 — achieving Level 5+ in English, Maths and Science

49% NAE STUDENTS 45% UK STUDENTS

% of students aged 5 - 7 — achieving Level 3+ in English Maths and Science



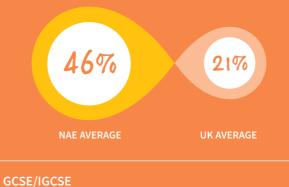
% of students in Early Years exceeding expectations — across 5 EYFS areas for their age group



14-16 years old

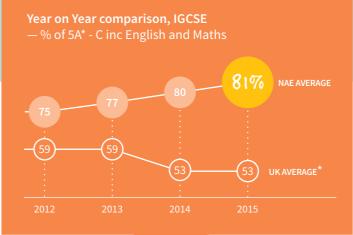
Our students continue to significantly outperform UK national averages, with our attainment levels increasing year on year

IGCSE grades at the highest levels of A* or A



– % of 5A* - C inc English and Maths





16-18 years old

Our IB scores are significantly higher than UK global averages. Over the last five years, our rate of improvement is six times the IB global average, widening the gap between ourselves and other IB schools around the world

